
# What's Inside?

Nursery Spring 1

Wow Starter! Finding the Fairy door.
Who lives there?









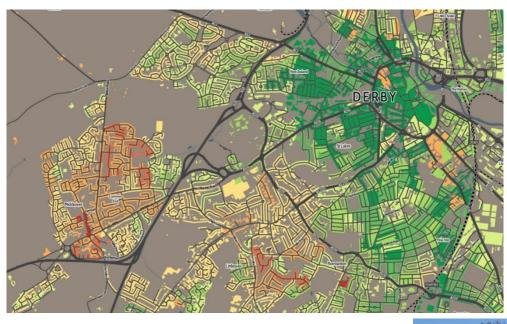


Where do you live? Which rooms are inside your house?

Which rooms are downstairs?
What do you do in each room?

Which rooms are upstairs? What is your bedroom like?

Which animals live in your house?





Could a tiger live in your house? Where do tigers live?


Which animals or birds can you spot in your garden?


How do you get to school? Which way do you walk to school?




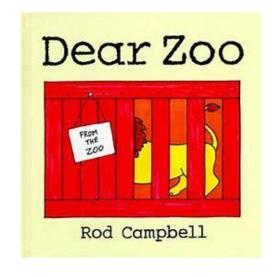
# Resource Hub

### Nursery Spring 1












All Kinds


of Homes















### Topic Specific Vocabulary

Names of street,
different rooms in Chaddesden,
a house address
tame wild

Vet, pet shop

Country, China, rabbit, New Year

OX

Language to compare size

Language to talk about position

tiger

snake


rooster


dragon

# What's Inside? Knowledge Mat










#### Chinese New Year China



Panda

### Vincent Van Gogh's Bedroom

Garden



Vincent Van Gogh's favourite colour was yellow.

### Sticky Knowledge

- I know different rooms in my house and what they are used for.
- I know I live in a house in Derby with my family.
- I know all homes are different.
- I know that animals and birds need to sleep, eat and wash themselves to stay healthy.
- I know that some animals are wild and some animals are tame.
- I know some animals do not make good pets.
- I can name some birds in my garden.
- I can use words to talk about different sizes.
- I know there are different countries in the world with different people and animals.

Local birds robin, blackbird, magpie, blue tit, sparrow











1. Read a 'Squash and a Squeeze'. Talk about their own home and the people and animals who live in it.

Every week in our writing books we will practise writing our names, drawing circles and lines and making recognisable pictures, letter and number shapes

2. Read 'Where's Spot'.

Vocabulary naming rooms and objects in house. Talk about function of each room in our homes.

In Word Wise, we will focus on hearing beginning, middle and end sounds in words



4. Read Chinese New Year. Re-telling and recording the story. Drawing an animal and simple sentence 5. Read 'I am a Tiger'. Gather information about tigers.

Could a tiger be a pet.

6. Vocabulary linked to birds and gardens. Recording bird watching. Read Big Book of garden Birds, Hoot, Henry Finch.

3. Read 'The Tiger Who Came to Tea'. Draw their own kitchen. Vocabulary linked to kitchen's. Read 'Dear Zoo'. Talk about, name and draw pets.

# Challenge Time

#### Week 1

- Looking at different houses PowerPoint EYFS House and Homes on Twinkl.
- 2. Comparing houses using You Choose and All Kinds of Home
- 3. Bible story Noah's Ark
- 4. Singing 'Give Me Oil in My Lamp' and 'The animals went in two by two'

#### Week 2

- Comparing and sorting wild and tame animals
- 2. Making a 3D house for the hedgehogs-talking about the different rooms and what they are used for

#### Week 3

- 1. RSPB The Big Garden Watch
  - 2. Making bird food
- 3. Identifying birds and making bird hide in garden
  - 4. Make telescopes

#### Week 5

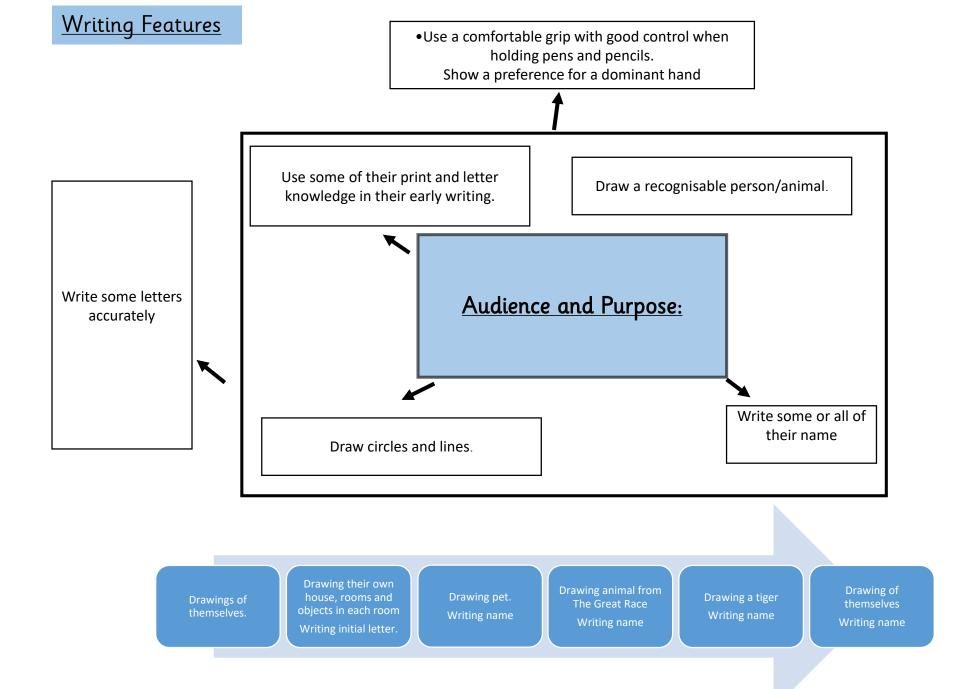
- 1. Talking about pets. Which animals live in your house?
  - 2. Role play vet/pet shop
- 3. Music linked to wild and tame animals making loud and quiet sounds

#### Week 4

- 1. Story of Chinese New Year.
- 2. Make a dragon for dragon dance
  - 3. Cutting snakes
- 4. Knowing what animals need and how to care for animals

#### Week 6

- 1. Observing Winter Willow Garden and Mason's Den
  - 2. Our journey to school



#### Dear Parents and Carers,

Here is our topic for this half term. Please also see weekly note in your child's reading diary for ideas about supporting your child's learning journey. Have Fun!

#### Wow Event/Hook

- Finding the fairy door and thinking who could live there?
- Wow finisher
- \*Making a map of Chaddesden and displaying our own home pictures on the map

#### As Readers we will:

- Share stories with an adult
- · Point to the words as an adult reads.
- Talk about the characters in the books we read and think about where the setting of the story is.
- Predict what might happen next

Re-tell the story of Dear Zoo and Peace At Last

#### As Writers we will:

- Practise holding pencils and paintbrushes using a pincer grip
- Cross our arms over to hold hands with our friends. This will make both sides of our brain work together to make getting dressed, going to the toilet and writing easier. (both larger and smaller movements)
- Draw pictures of people with body, legs, arms and a head
- Write our names everyday

#### As Technology Superstars we will:

- Understand that we can find out information from the internet such as information about pets
- Use simple electronic tous

#### By learning about the world we will:

- Talk about where Derby is on a map of the UK. Talk about where we live and look at where Chaddesden is on a map.
- Talk about our home and the rooms within it.
- · Talk about who lives with us and the pets we have.
- Identify some common birds and plants around school and in our gardens e.g holly, ivy, oak and fir trees, robin, blackbird and blue tit.
- · Take part in RSPB Bird Watch in January

### What's Inside?

## NURSERY LEARNING CHALLENGE QUESTION

Where do you live? Could a tiger be a pet?

#### As Mathematicians we will:

- Match numbers to objects
- Know our numbers to 10 and begin to write them
- Know that numbers go beyond 10
- Look at 2d and 3d shapes
- Talk about and compare the size of objects

#### As Artists/Designers we will:

Make pictures of our homes.

Design and build a house.

Design and make a bird feeder

Make a bird cake

Make a pair of binoculars to watch the birds with!

#### 'What's Inside? Spring 1 2025

#### As communicators we will:

- Join in with rhymes and stories
- Follow instructions
- Listen carefully to others
- Understand prepositions; under, on top, behind e
- Develop our vocabulary
- Use talk to clarify our thinking, feelings and events

#### As PE Superstars we will:

- Pedal a trike
- Jump with both feet together
- Balance on one leg
- Move around on different parts of our bodies

#### As PSHE Superstars we will:

- Talk to others
- Be a kind friend, using 'kind hands, kind words, kind feet'
- Follow our school behaviour values
- Follow our school learning values
- Be able to take turns and share







Talk, sing and read with your child every day!
Children who read everyday do better at school than children who don't.










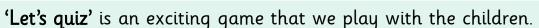
# Let's quiz











At the end of every topic they will take part in a fun quiz all about what they have learnt over the half-term. You can help your child to succeed and remember what they have learnt by talking about the questions together at home.

Research says that when children repeatedly return to previously learnt information, they are more likely to 'Know and Remember More' in the long term.



Where do I live?



What are our 5 carpet skills?



Can you name 3 birds?



This Chinese new year is the year of the...?



Can you name which rooms are downstairs in your house?



Why do we need to feed birds in winter?



Can you name the rooms which are upstairs in your house?



Can you tell me the names of all of the 200 children in your group?

When do we need to wash our hands?



Could you have a pet tiger?

